



# COVID-19 Vaccination Uptake in Ireland Weekly Report

Prepared by HPSC-24/11/2021
Week 46 2021 (week ending Sunday 21st November 2021)

#### Key highlights of % uptake to date:

Fully vaccinated:

18+ years: 93.2% 12+ years: 91.0%

Data relating to vaccinations are continually being updated as new individuals are registered, vaccinations take place and data cleaning is undertaken. Data presented here relate solely to data extracted from HSE COVID-19 Integrated Information Services (IIS) data lake environment at the specified time.

# **Background**



#### Authorised COVID-19 vaccines in Ireland are

- Comirnaty (Pfizer/BioNTech)
- Spikevax (formerly COVID-19 Vaccine Moderna)
- Vaxzevria (formerly COVID-19 Vaccine AstraZeneca)
- COVID-19 Vaccine Janssen

The vaccination programme commenced in December 2020

Further information on vaccines recommended by the National Immunisation Advisory Committee (NIAC) is located at NIAC website <a href="covid19.pdf">covid19.pdf</a> (hse.ie)

### Methods for vaccination uptake calculation



- Data were provided by HSE Office of the Chief Information Officer (OCIO) based on data in the IIS data lake environment
- Data presented includes COVAX (COVID-19 vaccination information system) registered vaccinations and GP and pharmacy administered vaccinations
- Overall population uptake is calculated based on CSO population estimates\* of 2021 (April 2021/H1)
  - n=4,963,363 total
  - n=4,152,710 for eligible 12+ year olds
  - n=3,745,527 for adults/18+ year olds
- Due to the estimated nature of the estimated total population sizes from the CSO in 2021 and some data quality issues a tolerance of + /- 2% should be applied to any age group uptake data
- Where county and/or age group calculation of estimated uptake exceeds 100% due to unidentified data quality issues or where the numerator exceeds the population estimate/denominator then the uptake will be rounded to 99% (unless otherwise indicated in the report)

<sup>\*</sup>Analyses using regional population denominators use HSE Health Intelligence Unit population projections based on CSO estimates

### **Definitions**



### Fully vaccinated

 individuals who have completed vaccination schedule based on vaccine brand (two doses of a two dose schedule and one dose of a one dose schedule)

### Partially vaccinated

 Individuals who have not completed the original vaccination schedule for a particular vaccine brand

### Additional immuncompromised dose

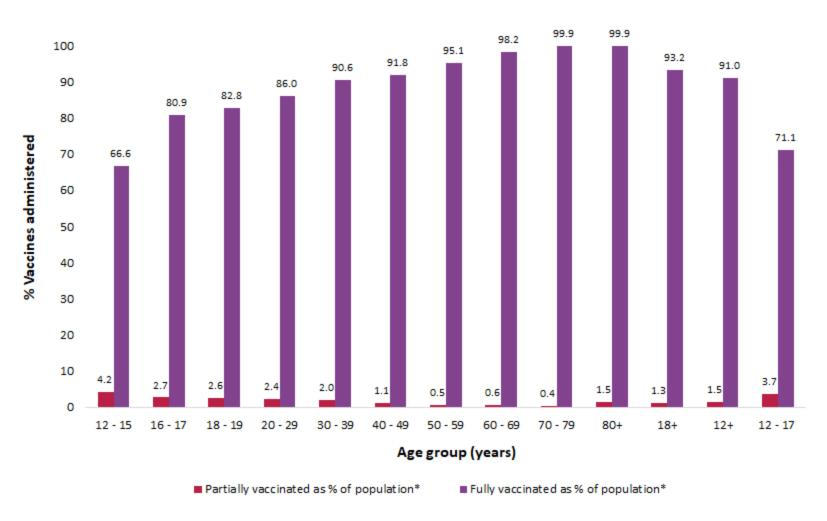
 Additional dose administered to an individual after completion of primary vaccination due to immunocompromising condition or treatment

#### Booster dose

Dose administered due to age, residence in LTCF, occupational risk (HCW)

# Percentage COVID-19 vaccination uptake of 12+ years eligible population\* by age group\*\* and vaccination status





<sup>\*</sup>Based on CSO/HIU 2021 April 2021/H1 estimates

<sup>\*\*</sup>Excludes vaccinations administered where age was not reported

# Estimated % fully vaccinated of eligible population\* by county of residence\*\* and age group



County of residence	12-15	16 - 17	18 - 19	20-29	30-39	40-49	50-59	60-69	70-79	80+	18+	12+	12-17
Carlow	75.9	90.5	94.2	92.8	94.5	98.9	99.9	99.9	99.9	99.9	99.3	97.4	80.6
Cavan	59.1	80.3	80.7	84.5	87.7	89.9	90.6	97.3	98.5	99.9	90.9	88.2	65.6
Clare	71.1	83.3	84.3	90.6	98.8	94.3	96.5	96.0	99.0	99.9	95.6	93.5	75.1
Cork	72.4	87.2	90.1	89.2	94.9	95.2	97.5	99.9	99.9	99.9	96.2	94.3	77.0
Donegal	46.3	66.1	72.3	75.1	85.2	83.5	86.1	90.7	96.0	99.9	86.0	82.4	52.6
Dublin	61.7	74.1	76.6	81.1	84.7	87.3	94.3	96.8	99.9	99.9	89.3	87.3	65.5
Galway	69.4	82.9	85.3	94.5	92.8	93.6	95.5	97.5	99.9	99.9	95.4	93.3	73.6
Kerry	72.4	83.8	85.0	87.8	93.0	94.3	95.3	95.7	96.3	98.2	93.8	92.1	76.0
Kildare	72.1	85.4	87.2	85.1	95.6	94.2	95.6	99.5	99.9	99.9	94.7	92.6	76.3
Kilkenny	71.7	82.1	85.4	88.7	89.5	88.3	91.7	95.6	94.9	95.6	91.1	89.4	75.0
Laois	65.9	82.3	82.4	81.4	82.4	87.4	90.1	96.0	93.4	94.5	87.7	85.8	70.9
Leitrim	66.7	81.7	81.1	88.4	97.6	92.9	92.8	96.3	99.9	99.9	95.5	93.0	71.5
Limerick	70.5	84.2	86.3	91.4	96.2	94.5	96.8	99.4	99.9	99.9	96.6	94.5	74.8
Longford	56.7	72.8	84.9	80.7	85.5	89.8	92.9	95.3	99.9	99.9	91.3	88.1	61.7
Louth	63.6	81.2	81.9	85.1	88.0	91.2	95.5	100.0	99.9	99.9	93.2	90.6	69.1
Mayo	65.1	83.3	84.9	95.7	99.9	96.0	96.0	97.5	98.3	99.6	97.0	94.5	71.0
Meath	68.4	83.6	80.9	86.9	94.4	92.2	93.9	97.2	99.7	99.9	93.1	90.7	73.1
Monaghan	52.6	70.8	71.8	80.5	79.3	81.2	84.6	91.0	98.6	99.0	85.0	82.2	58.2
Offaly	67.3	81.0	86.4	79.8	89.7	93.3	92.4	96.5	98.2	99.1	91.4	89.3	71.6
Roscommon	66.4	84.5	84.5	95.4	94.5	93.7	93.1	97.9	95.6	99.3	94.8	92.6	72.2
Sligo	72.2	88.7	85.6	83.5	99.9	98.4	96.9	99.9	99.9	99.9	97.1	95.2	77.3
Tipperary	70.0	85.2	83.8	92.7	96.7	95.8	98.0	99.9	99.9	99.9	97.8	95.5	74.9
Waterford	69.0	85.4	89.4	95.7	99.9	99.9	99.4	99.9	99.9	99.9	99.9	97.6	74.3
Westmeath	62.2	78.4	84.7	84.3	90.3	93.4	96.7	99.9	99.9	99.9	94.4	91.6	67.3
Wexford	72.6	86.3	87.0	90.9	96.3	96.3	98.9	99.9	99.9	99.9	98.2	96.0	77.0
Wicklow	76.0	87.3	83.6	86.8	98.8	98.5	97.3	99.9	99.9	99.9	97.5	95.6	79.5
Total*	66.6	80.9	82.8	86.0	90.6	91.8	95.1	98.2	99.9	99.9	93.2	91.0	71.1

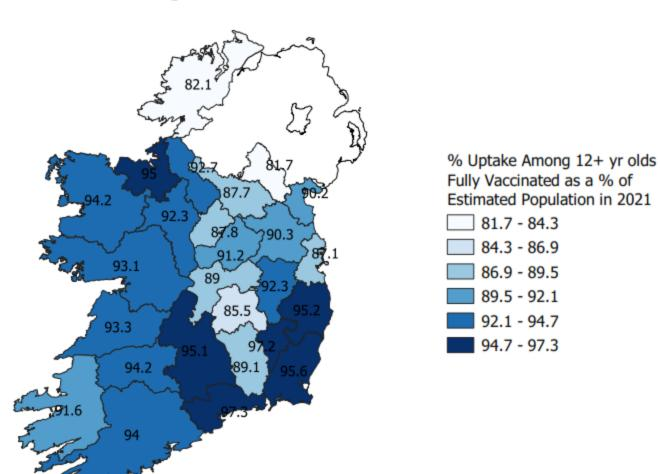
<sup>\*</sup>Based on CSO/HIU 2021 April 2021/H1 estimates

Note: Where calculation of estimated uptake exceeds 100% due to unidentified data quality issues or where the numerator exceeds the population estimate/denominator then the uptake has been rounded to 99.9%

<sup>\*\*</sup>Includes individuals resident in Northern Ireland (n=715) and where county of residence was not reported (n=1,480)

# Estimated % fully vaccinated of eligible population\* by county of residence\*\*



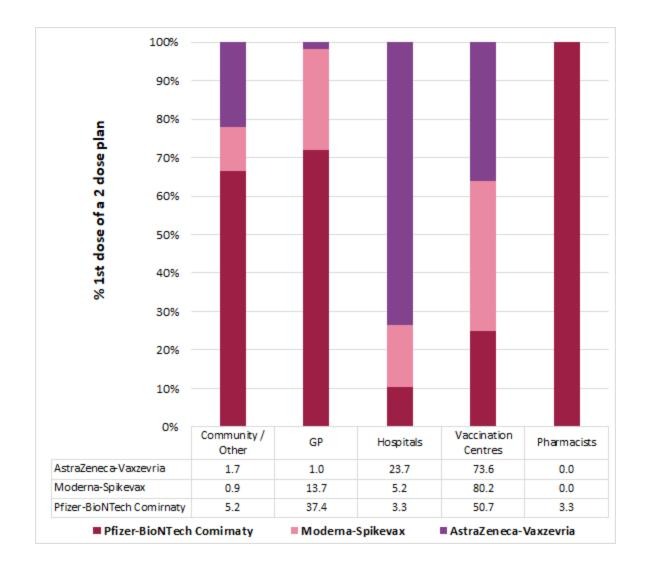


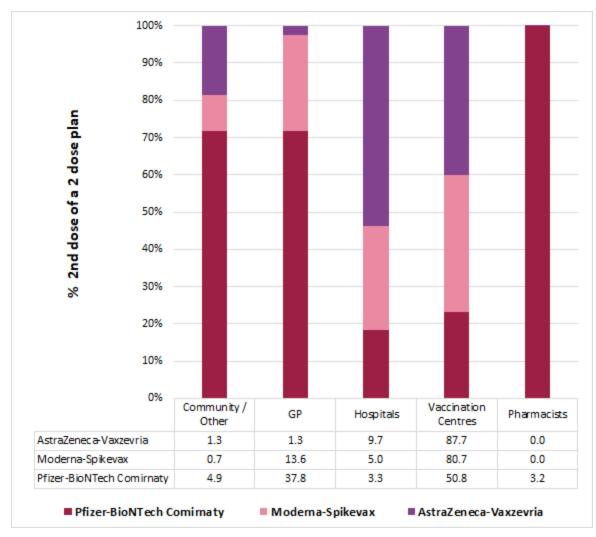
<sup>\*</sup>Based on CSO/HIU 2021 April 2021/H1 estimates

<sup>\*\*</sup>Excludes individuals resident in Northern Ireland or where county of residence was not reported

# Percentage of each dose of vaccine administered by vaccination channel and vaccine brand







# Percentage of 1st vaccine doses administered among HCWs\* by place of vaccination\*\*





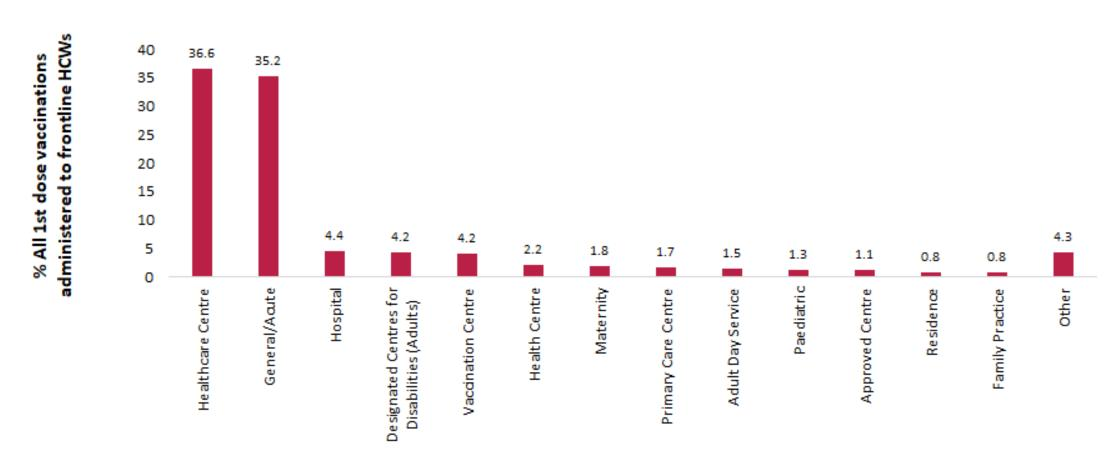
Place of vaccination

<sup>\*</sup>Excludes other, retired, general and undefined categories of staff type

<sup>\*\*</sup>Other place of vaccination includes all sites where percentage of 1st dose vaccinations is <1% each, Null = place of vaccination not reported

# Percentage of 1st vaccine doses administered among Frontline HCWs\* by place of vaccination\*\*





Place of vaccination

<sup>\*</sup> Excludes other, retired, general and undefined categories of staff type

<sup>\*\*</sup>Other place of vaccination includes all sites where percentage of 1st dose vaccinations is <1% each

### **Additional or booster doses administered**



Age group	Number of additional/booster doses*	Number of additional doses for immunocompromised individuals*	Additional /booster doses as % of population**
18+yrs	513,025	67,111	13.7
12+yrs	513,199	67,296	12.4

<sup>\*</sup>Changes to recommendations relating to age groups for whom additional/booster doses recommended since September 2021 makes interpretation of additional booster and immunocompromised doses difficult

<sup>\*\*</sup>Population Denominator Based on CSO/HIU 2021 April 2021/H1 estimates

## **Acknowledgements**



Sincere thanks to the following for providing the data for this report:

- National Immunisation Office (NIO)
- Office of the Chief Information Officer (OCIO)
- HSE Integrated Information Services (IIS) and COVAX Implementation team of Salesforce, IBM, PWC
- HSE procurement/acute hospitals/CHOs/vaccinating teams and administrators/IT staff
- HSE Health Intelligence, Strategic Planning & Transformation Unit







@hpscireland

www.hpsc.ie

